

Thriving beyond...

Learning from home

# A Handbook for Parents

FORESTVILLE MONTESSORI SCHOOL

1 Angel Place, PO Box 55, Forestville NSW 2087

CThe Environment must be rich in motives which lend interest to activity and invite the child to conduct its own experiences.

Maria Montessori

The staff at Forestville Montessori School have been working behind the scenes to design a way of continuing learning for our students during the potential long-term social distancing policies that have been enacted due to the coronavirus (COVID-19)

We know there is no substitute for the joy of learning your children experience day to day in the beautifully prepared environment at FMS working with their friends and guided by their inspiring educators. We can't wait to see your children bouncing back to school. In the meantime, we invite you to share some of the activities outlined in this booklet.

Forestville Montessori School acknowledges and thanks the Montessori School of Tokyo who have kindly shared the original resource with FMS and other Montessori Schools around the world. Forestville Montessori School has modified the original documentation to best inform FMS families and students who are temporarily learning from home.



Many Thanks to the Montessori School of Tokyo for their support in the creation of this school resource.

THE STREET

Table of Contents

Learning from A Montessori Perspective	4
The Prepared Environments	5
Practical Life	6
The Uninterrupted Work Cycle	8
Ownership of Tasks and Sharing in Learning	8
Responsibility and Contribution to Community	9
Toddlers	10
Preschool – 3 to 6 year olds	15
Lower Primary – 6-9 year olds	19
Upper Primary – 9-12 year olds	21
Specialty Classes and Resources for families	25
Frequently Asked Questions	26

BLARTER BORNET

in the second

## Learning from A Montessori Perspective

When embarking on a time of learning from home, our aim is to create a Montessori-based framework that serves our students while supporting parents as we all adapt to a different daily routine. It is important to us that the children's activity during this time be enjoyable, thoughtful, challenging, and rewarding.

Replicating what happens in our classrooms is not something we can achieve during this period. Our goal is to work in collaboration with families to keep alive the culture of learning that is unique to Montessori and provide families with support and activities that match the developmental needs and characteristics of each child in our community.

## HOW DO WE ESTABLISH THIS AT HOME?

The Montessori method is all about the process. While completion of work is important, it is our approach that makes all the difference. Learning is most effective when it is within a greater context. When we connect subjects and concepts, we establish meaning which fuels motivation in students. Above all, we want children to feel connected to their learning, not simply 'complete assignments' while at home.

Learning together with a sense of exploration, curiosity and discovery results in deeper and more meaningful experiences for children. This instils a great sense of ownership and responsibility for the child.

It is important to us that we maintain a feeling of connectedness through this process. We will be in regular contact in a variety of ways and continued communication between teachers and families throughout the period of closure is assured. Forestville Montessori will strive to provide places for connection where possible. The guidelines in this Handbook outline how Forestville Montessori School's teachers and administration will support all our families throughout this period.



# **The Prepared Environments**

For our younger students, Birth to 6 year olds, the child's first learning environment is their home and surroundings. The home is a safe haven for children. Through this handbook we hope to support families to discover ways of developing a supportive environment for children to engage in purposeful, fulfilling activities that assists them to exercise their autonomous independence where possible.

For our Lower and Primary students, 6 to 12 year olds, this will mean all of the above, plus establishing a quiet space, expectations and routines for any specific assignments shared by teachers.

Where age-appropriate you might like to discuss learning from home with your child and include them in some decision-making processes:

- Ask them where to set up their space (if applicable)
- Make a schedule together that works for your family (when to take breaks / have time outdoors etc.)
- Gather ideas for activities and projects
- Organise materials


Overall, we can approach this as an opportunity to be creative and collaborative — we are here to support you through this process.



# **Practical Life**

Practical Life is an important part of experiential learning. It is part of every Montessori classroom and can be mirrored at home. These activities assist students in developing purposeful life skills for their continued growth and development. This includes refining fine motor and movement skills and practicing coordination, planning and problem solving. Practical Life activities:

- foster order and sequence;
- develop concentration;
- foster physical independence;
- foster the development of fine motor control; and
- provide opportunities for planning and carrying out tasks.



The Practical Life area also provides children with opportunities to contribute to family life. Inherent in these activities is the development of key executive functions: decision making, organisation, problem-solving, impulse control, collaboration and communication. These skills form the foundation of a child's academic learning. For example, the sequencing of the logical steps needed to finish a task supports the child to think, plan, move with intention. All are vital pre-reading skills.

Examples of practical life might include:

- setting the table;
- watering plants;
- tidying and organising rooms;
- planning an outing;
- taking care of pets;
- preparing a snack/meal;
- helping with shopping lists/budgeting; or
- planting a small urban garden.

Practical Life is engaging for children at all stages of development and tasks are designed according to their level of coordination and independence. You can organise a job chart or list of family projects as a way to help guide your child's interests. Planning and gathering resources to complete the tasks is purposeful work. These ideas foster a sense of contribution, responsibility, shared experiences and satisfaction.

As our children get older, these activities lead naturally to volunteer experiences and beginnings of community work. Many of these practical life experiences are the foundation of their sense of belonging and personal vision.



## The Uninterrupted Work Cycle

Establishing a routine that works for your family is an essential first step to creating a successful learning environment at home. Children are very familiar with this framework from school. In a Montessori classroom, children are given large blocks of time in order to explore their work deeply. This contributes directly to the development of concentration and provides opportunities to collaborate and problem-solve. It is the framework that fosters child- centered as opposed to teacher-directed learning.

# **Ownership of Tasks and Sharing in Learning**

Montessori learning environments are often referred to as 'optimal learning environments' because of the inherent skills and outcomes that result from being in a rich and interesting classroom, coupled with the dynamic of interactions amongst peers and teachers.

In order to foster a deep sense of ownership in their learning, we focus on two things: the developmental needs and characteristics of the child and their interests. Here are a few key points that aid in cultivating a child's self-direction and attention to their work:

- Choice
- Participation in planning and organising tasks
- Conversation
- Finding good resources
- Sharing of knowledge

You will be receiving regular communications from your child's classroom teachers in the coming weeks. We encourage parents to follow teacher suggestions and guidance when completing work at home. The more children are involved in developing and detailing their activities, the more they can achieve.

#### A note regarding sharing and presenting work:

It is a regular occurrence in an 6-9 and 9-12 classrooms for children to present their work or projects to one another. This can be replicated at home. Planning a presentation or sharing time at the end of a project is very exciting for young children and gives our older students an opportunity to use their voice. It is an essential part of the learning process as it requires synthesis of learning to describe, explain and express yourself clearly. It feels celebratory as well!



# **Responsibility and Contribution to Community**

Being in a Montessori school is often described by students as being part of a big family. Our students assist with the cleaning of their environment and the preparation of the classroom at the end of each day so everything is ready for the following day. There is a responsibility for themselves, others, belongings and the environment. This is something we also encourage at home through the expectations parents set for their children, the chores they carry out and the contributions they make to family life.

Toddlers

# **OWNERSHIP OF TASKS AND SHARING IN LEARNING**

Routine and consistency are very important for your toddler.

Morning	Wake up and assist in making bed. Use the bathroom, brush teeth. Make breakfast with your child, eat and clean up. Rotate through activities one at a time for an hour and a half. Have a few choices of activities for children to choose from. Remember to make time for a bathroom break.
Mid-Morning	Snack Break: children can set the table, eat, and clean up.
Late Morning	Work time (indoor or outdoor) for an hour. Read stories, sing songs, listen to music and singalong.
Lunch	Set up for lunch and have lunch. Clean up and use the bathroom. Outside play time if the weather is appropriate, for at least 30 minutes.
Afternoon	Use the bathroom and take a nap for 2 hours. Wake up and use the bathroom. Listen to music and look at books.

It is important to continue toilet independence during this time at home.



# **Toddler Program Expectations**

## **STUDENTS MAY BE EXPECTED TO:**

• Enjoy family life with developmentally appropriate contributions.

## PARENTS ARE INVITED TO:

- Remain mindful and respectful about the growing self-esteem and sense of independence that your child is developing.
- Help your child with the hardest part of a task (not the whole task).
- Initiate verbal communication frequently, ask questions, share concerns and observations.
- Be consistent; follow routines and clear sequences for each activity.
- Limit screen time.

- Include your child in household chores.
- Provide opportunities for outdoor activities (gross motor skill development).
- Let go of perfection. What you are experiencing now is not the final goal, it is foundational.
- Enjoy and appreciate time with your child.

## TODDLER TEACHERS WILL:

- Provide resources regarding toilet learning, sleeping habits, and activities (fine or gross motor).
- Share current class routines and suggest guidance in setting up daily routines at home.
- Share general and individual suggestions for activities for fine and gross motor skills, providing pictures, videos, and materials for parent viewing as appropriate.
- Provide suggestions for books and songs to support language acquisition.
- Share suggestions for practical life activities at home such as recipes, food prep, house chores, clothing tips, etc.

## **Toddler Program Expectations**

"A place for everything and everything in its place" is one of the critical principles of Montessori at home. Having a place for everything, on a child-friendly scale, means that children know where to find what they need, and have a place to put things when they're done. This is an essential tool in teaching them to be responsible for their belongings. External order gives the children internal order and security. An ordered environment also has fewer distractions, allowing children to focus on the task at hand.

Have a place in each room for your child's carefully chosen belongings: by the front door have a stool to sit on and a place to hang coats and keep shoes. In the living room have a place for your child's books and toys – neatly and attractively organised. Think out the activities and materials for all living spaces and arrange the environment to include your child's activities.

- Store clothing in low drawers or baskets, as well as move the rod in the closet down to eye-level so your child can reach their clothing.
- Place step stools in both the kitchen and bathroom to enable them to wash their hands and, in the case of the kitchen, help with meal preparation.
- Place toys, games and art supplies on low shelves where your child can easily access them, then separate these toys into various baskets, bins or shelves, so the items stay separate and are easy to find without sifting through piles of other toys.
- Store healthy snacks down low in your refrigerator or pantry so your child can help themselves.
- Keep beverages in small pitchers located on the lower shelf in the fridge, with child-friendly cups nearby. When your child is thirsty, allow them to help themselves just be sure to keep a sponge/ some rags nearby, so they can clean up any messes they make.
- Don't put out too many toys and books at one time. Those being used by your child at the moment are sufficient. Rotating is a good idea – taking out those books and toys that have not been chosen lately and removing them to storage for a time. Children grow and change, and they need help to keep their environment uncluttered and peaceful.



# **Activities for Toddlers at Home**

## PRACTICAL LIFE

- Food Preparation
  - Preparing their own snack: cutting half of an apple (cut horizontally) using an apple slicer, squeezing orange juice, spreading cream cheese or jam on half of a bagel or bread.
  - Slicing vegetables and fruit for snack and dinner.
  - Baking: have ingredients pre-measured and in jars.
- Care of Self
  - Dressing and undressing: give your child enough time to practice dressing and undressing by themselves.
  - Toileting: it's important to continue with the toilet learning process.

#### • Care of Environment

- Mopping, sweeping, or use of a dustpan and dust brush.
- Helping with laundry.
- Watering plants and leaf washing.
- Window washing, dusting, and wood polishing of large furniture in the home.
- Taking care of pets.
- Loading and unloading dishwasher, dishwashing by hand.

#### **ART WORK**

• Colouring, painting, collage, playdough, sidewalk chalk.

## **OUTDOOR ACTIVITIES**

- It is always fun for children to spend time with their parents in nature. So take some time out of your busy schedule to explore outdoors with your child. I guarantee, you will enjoy the experience as much as your child will. Here are a few ideas for connecting your child with nature:
- If you have 15 minutes:
  - Watch the clouds and see what animals you can make out of them.
  - Hug some trees and try to find one that your arms fit perfectly around.
  - Turn over a rock and see what is hiding underneath.
- If you have 30 minutes:
  - Do a backyard/nature treasure hunt.
  - Try your hand at rock stacking.
  - Grab some leaves or pieces of bark and race them down a creek.
- If you have an hour:
  - Go for a walk and make note of all the sounds you hear.
  - Find a nature trail and help children make up a game or collect bugs or leaves.
  - Pack some food and have a picnic.

## LANGUAGE

- Naming things in both indoor and outdoor environments.
- Read together: let your child choose the books, talk about how the characters might be feeling and wonder together what will happen next. Reading with your child teaches more than literacy and language skills. He is learning that you value his interests and choices, and that you love him and enjoy being close to him. Studies show that lifelong readers are those who, as children, simply found reading a pleasurable experience.
- Singing songs and doing finger-plays
- Narrate what you do as you go through your daily routines.
- This helps your child connect words with objects and actions. 'I'm washing the dishes. I'm squeezing the yellow dish soap into the warm water.'

All these activities will help limit screen time.



# Preschool - 3 to 6 year olds

## SUGGESTED DAILY SCHEDULE FOR PRIMARY

Set up and clean up breakfast, load dishwasher. Basic chores: collect dirty clothes, sort laundry, help load washing machine. Prepare morning snack (place in accessible area to be eaten later), clean up.
Uninterrupted work cycle. Children should engage in activities to practice skills for practical life, sensorial work, language, or math.
Prepare (set up, clean up) lunch. Quiet Time: this may include nap, reading books, handwork, reflective time. No screen time.
Afternoon work time. Include time for care of the environment and preparation for the next day's work.

Preparations for the next day and chores can be performed throughout the day. Activities can be modified according to child's readiness and developmental needs.



# Preschool – 3 to 6 year olds Expectations

## STUDENTS MAY BE EXPECTED TO:

• Enjoy family life with developmentally appropriate contributions.

## PARENTS ARE INVITED TO:

- Remain mindful about your child's stress or worries during this time of change.
- Monitor communication about your child from your teachers.
- Initiate communication with teachers about questions, ideas, concerns, or feedback.
- Support your child's independence in daily life activities.
- Be mindful of and allow children to continue periods of concentration.
- Establish daily routines and expectations.
- Limit screen time.
- Provide opportunities for daily physical activity.

#### **PRE-SCHOOL TEACHERS WILL:**

- Give guidance in setting up a daily routine.
- Make suggestions for appropriate house chores.
- Provide both general and individual suggestions for activities developing fine motor skills, gross motor skills, language, and math.
- Be prompt in replying to your emails within 24-48 hours.

## **PROGRAM-SPECIFIC NEEDS AND CHARACTERISTICS**

- Children aged 3 to 6 thrive in environments that promote repetition, routine and the mastery of purposeful movement.
- Allow your child to choose activities and give the opportunity for periods of time without distractions.
- The key to a successful learning environment is order, access to tactile resources, space to explore and meaningful activity. For the Primary child, work and play should be interchangeable—a natural, fun and exciting part of life.

#### PRACTICAL LIFE

- Ages 3 to 4:
  - Meal or Snack Preparation: slicing vegetables, fruit, cheese, etc.
  - Baking: measuring and mixing ingredients.
  - Kitchen Care: loading and unloading the dishwasher, washing dishes by hand, sweeping floors.
  - Pet Care: walking, playing with, and grooming.

- Dusting: the leaves of plants with a soft cloth or furniture around the house.
- Nature walks in the yard or about the neighborhood with a list of things to find.
- Walking on the Line: make a masking tape line throughout the house and walk carefully on the line.
- Art: coloring, painting, collage, sidewalk chalk.
- Cutting and gluing for example find and cut all of the plants in a magazine; glue into a collage.
- Sewing shapes/pictures onto napkins, hand/kitchen towels, etc.

#### • Ages 5 to 6 — Any of the above plus

- Baking: reading, measuring and mixing simple recipes.
- Handwork: crocheting, finger knitting, or sewing words, initials, or pictures on napkins, hand towels, etc.
- Origami

#### **SENSORIAL**

- Ages 3 to 4:
  - Exploring the home for 2 dimensional shapes (rectangles, squares, circles, etc.).
  - Exploring the home for 3 dimensional shapes (spheres, cylinders, cones, cubes, prisms).
  - Explore the home for textures that are rough or smooth.
  - Exploring sound by tapping on different objects (pot, glass, wooden cutting board, etc.) with different objects as well (tap with a metal spoon, then a wooden spoon).
- Ages 5 to 6:
  - Exploring spices and attempting to recognise them by scent.
  - Comparing the various shapes of leaves found amongst the house plants.
  - Drawing a picture that includes certain shapes i.e., 1 circle and 3 rectangles, or 1 square and 4 triangles).

## LANGUAGE

#### • Ages 3 to 4:

- Sound Games/I-spy: Something that begins with the sound /s/.
- Question Game: Have a conversation using who/what/when/where/why questions.
- Singing new songs (different languages).
- Tracing shapes, letters in flour (pour flour in a cookie sheet).
- Ages 5 to 6:
  - Write a letter to a friend or family member to mail.
  - Assist in writing list of things to do for a day or a week.
  - Write a story or a play and read aloud or act out when finished.

## MATHEMATICS

- Ages 3 to 4:
  - Scavenger hunt/counting objects collected.
  - Counting objects (beans, pennies, etc.).
  - Sorting laundry.
  - Sorting silverware.
- Ages 5 to 6:
  - Hopscotch math all operations can be done, just make your hopscotch go higher than 10.
  - Math facts with dice.



Lower Primary - 6-9 year olds

## SUGGESTED DAILY SCHEDULE FOR LOWER ELEMENTARY

Early Morning	Make breakfast and clean up. Complete chores (i.e. pet care, care of self, make bed, laundry, etc.)
Mid-Morning	Uninterrupted work cycle. Children should engage in activities to practice skills for math, language, geometry, and geography. Teachers will send specific instruction. Make sure to make time for snack and movement.
Lunch	Make lunch and clean up.
Afternoon	Afternoon uninterrupted work cycle. Children should engage in activities for biology, history and research. Make time for at least 30 minutes of silent reading.

Preparations for the next day and chores can be performed throughout the day. Activities can be modified according to child's readiness and developmental needs.



# Lower Primary – 6-9 year olds Expectations

## STUDENTS ARE EXPECTED TO:

- Plan and organise work with guidance from parents.
- Follow teachers' guidelines and academic expectations.
- Work with integrity on assigned tasks—do your best!

## PARENTS ARE INVITED TO:

- Guide your child to set up a prepared environment at home.
- Establish a consistent routine and work schedule together.
- Follow along with the teachers' suggested activities to maintain skills and concepts.
- Provide opportunities for your child to share and present work to you.

## LOWER PRIMARY TEACHERS WILL:

- Prepare a variety of appropriate tasks and activities for children to complete at home in order to maintain and move their learning forward.
- Communicate in a consistent fashion with parents, replying to emails within 24–48 hours.

## PROGRAM-SPECIFIC NEEDS AND CHARACTERISTICS

- Respect the stage of development many Lower Primary students are at a 'concrete level' and require the Montessori materials to complete certain tasks. Teachers will guide you regarding what works makes sense for your child. Avoid "teaching" shortcuts for subjects such as Mathematics, Spelling drills, or NAPLAN style workbooks
- Develop ideas that allow the opportunity for Lower Primary students to build from their interests. Examples may include projects, journals, creative writing, geometry constructions, Practical Life at home.

Upper Primary - 9-12 year olds

## SUGGESTED DAILY SCHEDULE FOR UPPER ELEMENTARY

Early Morning	Make breakfast and clean up. Complete chores (i.e. pet care, care of self, make bed, laundry, etc.)
Mid-Morning	Uninterrupted work cycle. Children should engage in activities to practice skills for math, language, geometry, and geography. Teachers will send specific instruction. Make sure to make time for snack and movement.
Lunch	Make lunch and clean up.
Afternoon	Afternoon uninterrupted work cycle. Children should engage in activities for biology, history and research. Make time for at least 30 minutes of silent reading.



# **Upper Primary Program Expectations**

## STUDENTS ARE EXPECTED TO:

- Plan and organise work as independently as possible.
- Follow teachers' guidelines and academic expectations.
- Be own advocate when assistance or further clarification is required.

## PARENTS ARE INVITED TO:

- Guide your child to set up a prepared environment at home.
- Establish a consistent routine and work schedule.
- Follow along with the teacher's suggested activities to maintain skills and concepts.
- Meet and review your child's assignments; provide opportunities at home for work presentations.

## UPPER PRIMARY TEACHERS WILL:

- Prepare a variety of appropriate tasks and activities for children to complete at home in order to maintain and move their learning forward.
- Communicate in a consistent fashion with parents, replying to emails within 24–48 hours.


## PROGRAM-SPECIFIC NEEDS AND CHARACTERISTICS

- Respect the stage of development some students may still be at a 'concrete level' and require the Montessori materials to complete certain tasks. Avoid "teaching" shortcuts for subjects such as Mathematics, Spelling drills, or NAPLAN style workbooks
- Develop ideas that allow the opportunity for Upper Primary students to build from their interests. Examples may include projects, journals, creative writing, geometry constructions, Practical Life at home.
- Upper Primary students are extremely social. At this time, not being able to be directly with their friends can feel challenging. We strongly encourage parent monitoring of texts, emails, and group chats to ensure that the students are using grace and courtesy towards themselves and others.



C Our aim is not merely to make the child understand, and still less to force him to memorise, but to touch his imagination as to enthuse him to his innermost core. )

Maria Montessori



FMS LEARNING FROM HOME HANDBOOK

# Activities for Lower & Upper Primary at Home MATH FACTS (LIMIT TO 10 MINUTES AT A TIME)

- Create flashcards of multiplication math facts 0-9.
- List all the factors of 18, 24, 36, and 54.
- Dice Rolling.
- Jump rope while skip counting.

#### FRACTIONS

- Follow a recipe.
- Construct something using measurements less than one inch.
- Order fractions on a number line from least to greatest.
- Divide figures into fractional amounts and label them.

#### DECIMALS

- Have your own "Showcase" and price household items, then add them together.
- Look for advertisements in the mail and add prices together.
- Create a shopping list and add items together.

## LANGUAGE

- Make a poem book.
- Try to write a poem in an author's style.
- Memorise a poem.
- Go on a word hunt in a novel: make a list of adjectives on a page and write an antonym and synonym for each one.
- Find sentences in your current book, identify the subject and predicate.

#### GEOMETRY

- Identify shapes around the house.
- Identify angles as either: right, acute, obtuse, or straight.
- Look for congruent and similar figures.
- Measure things in one and two dimensions.
- Find the perimeter of things.
- Find the area of rectangular figures.



23

#### BIOLOGY


- Spend 15 silent minutes a day in nature and record your observations.
- Sketch plants inside or outside.
- Research an endangered animal. Why is it endangered?

#### GEOGRAPHY

• Teachers will be sending home map assignments and country/state researches.

#### **HISTORY**

- Make a timeline of your life.
- Make a timeline of your day and include it in your work journal.
- Interview a family member in your house or over the phone about their life.





# **Specialty Classwork and Resources for Families**

Forestville Montessori School's Specialty Classes include art, Japanese, sport and music. Lessons for these classes and examples for incorporating daily movement will be shared by teachers.

#### **Resources for Families**

Arts and Craft Activities

• Left Brain Craft Brain

Podcasts for Children

- The Big Life Kids Podcast
- Wow in the World
- Forever Ago
- But Why: A podcast for curious kids
- Tumble Science Podcasts for kids
- Circle Round
- Good Night Stories for Rebel Girls
- Stories for boys who dare to be different
- The Purple Rocket Podcast
- Fierce Girls
- The Past and The Curious: A History Podcast for Kids and Families

- Earth Rangers
- Myths and Legends
- Peace Out
- Story Time
- What if World
- Brains On!
- Short & Curly
- Classic Kids
- The Alien Adventures of Finn Caspian
- The Unexplainable Disappearance of Mars Patel
- News Time

#### FMS Blog

- Lots of ideas for you to explore
- Check our website for regular resource updates





## **Frequently Asked Questions**

#### When and how can I reach my child's teacher?

Email remains the best way to contact a teacher. If you wish to speak to a teacher, please use email to set up a time for a phone call during school hours.

#### When can I expect a response?

In most cases, you can expect a response to emails within 24-48 hours, excluding before and after school, weekends and planned school breaks.

#### How much communication can I expect from the school?

The Principal will communicate with you directly should there be any updates on the COVID-19 situation that might have a direct impact on school operations. The frequency of communication from your child's teacher will vary depending on each program.

#### Can teachers tutor students individually online?

Teachers will only be connecting with families and students on a class level, and also sharing suggestions, feedback, and expectations on an individualised or small group level where necessary.

#### How much technology will be used?

This will vary greatly depending on the age of the students. Teachers will share information with families via email. We are currently exploring other ways that we can effectively deliver our learning programs. We will share more information with you in due course.

#### How will the school keep me informed on the closure?

All closure updates and plans to reopen will be communicated via email and the FMS website

#### Will we get a reimbursement of tuition fees?

Forestville Montessori School is operating in accordance with recommendations made by government officials given these exceptional circumstances. As such, there will be no reimbursement of tuition fees offered. Teachers continue to work both onsite and remotely to support families and offer the best education services we can under these challenging circumstances.

#### What support will be provided to children whose parents both work full-time?

It would be unrealistic and counter-productive in the circumstances for Forestville Montessori School to provide childcare for all working families. We understand that a sudden school closure is an inconvenience for all. If any FMS family finds themselves in an emergency or in truly exceptional circumstances, please contact us. We may be able to help or connect you with other families who would be willing to do so.

#### What happens next?

We are working on implementing GOOGLE Classroom with ideas to assist parents with continuous learning that mirrors the themes the children are currently working on in school. We are aiming to provide meaningful, real and fun activities that offer deep learning. We want to honour the Montessori approach that does not focus on rote learning.

We will roll this out over the next few weeks.

#### Can children come on site during the closure?

We will advise as Government updates become available.



**CC** We discovered that education is not something which the TEACHER does, but that it is a natural process which develops spontaneously in the HUMAN being. **>>** 

Dr Maria Montessori

FORESTVILLE MONTESSORI SCHOOL 1 Angel Place, Forestville NSW 2087 Ph. (02) 9452 2044

www.forestvillemontessori.nsw.edu.au